

Single high speed high isolation RS485 isolation transceiver module

FEATURES

- Integrated high efficient isolated DC-DC converter
- High baud rate of up to 115200bps
- Two-port isolation test voltage(3.75kVAC)
- Operating ambient temperature range: -40 $^{\circ}$ C to +85 $^{\circ}$ C
- The bus supports maximum 32 nodes
- Set isolation and ESD bus protection in one

(

C C Report EN62368-1

RoHS

The main function of the TDH301D485H/TDH501D485H series is to convert a logic level signal into isolated RS485 differential level signals. The special integrated IC technology of the RS485 transceiver achieves isolation between the power supply and the signal lines isolation, does RS485 communication and protects the bus all in one and the same module. The product's isolated power supply withstands a test voltage of up to 3750VAC. Also, they can easily be embedded in the user's end equipment, to achieve fully functional RS485 network connections.

Selection Guide								
Certification	Part No.	Power Supply input (VDC)	Baud Rate (bps)	Static Current (mA)	Maximum Operating Current(mA)	Number Of Nodes		
	TDH301D485H	3.15-3.45	115200	50	180	32		
EN	TDH501D485H	4.75-5.25	115200	40	130	32		

Absolute Limits						
Item	Operating Conditions	Min.	Тур.	Max.	Unit	
	3.3V series	-0.7		5	VDC	
Input Surge Voltage (1sec.max.)	5.0V series	-0.7		7	VDC	
Pin Soldering Temperature	Soldering spot 1.5mm away from case, 10s max.			300	°C	

3.3V series li	nput Specif	ications				
Item		Symbol	Min.	Тур.	Max.	Unit
Power Supply Input Voltage		Vcc	3.15	3.3	3.45	
	High-level	Vih	0.7V _{CC}		V _{CC} +0.5	
TXD Logic Level	Low-level	VIL	0		0.8	VDC
DVD Legie Leviel	High-level	Voh	V _{CC} -0.4		Vcc	
RXD Logic Level	Low-level	Vol			0.4	
TXD Drive Current		п	2			^
RXD Output Current		lr			10	mA
Serial Interface		Compatible with + 3.3 V UART interface only				

5.0V series li	nput Specif	ications				
Item		Symbol	Min.	Тур.	Max.	Unit
Power Supply Inp	ut Voltage	Vcc	4.75	5	5.25	
	High-level	Vih	0.7Vcc		Vcc+0.5	
TXD Logic Level	Low-level	VIL	0		0.8	VDC
	High-level	Voh	V _{CC} -0.4		Vcc	
RXD Logic Level	Low-level	Vol	-		0.4	
TXD Drive Current		Γ	2			~^
RXD Output Current		lr	-		10	mA
Serial Interface		Compatible with + 5 V UART interface only	Compatible with + 5 V UART interface only			

MORNSUN®

MORNSUN Guangzhou Science & Technology Co., Ltd.

2023.05.22 B/0 Page 1 of 5

Industrial Bus

TDH5(3)01D485H Series

MORNSUN[®]

Transmission Specifications							
Item		Symbol	Min.	Тур.	Max.	Unit	
Data Delay	TXD Transmitter Delay	tτ			7		
	RXD Receiver Delay	t _R			7		
Transceiver switching delay time		Switch from receiving data to sending data		5	18	US	
		Switch from sending data to receiving data		30	100		

Output Specifications						
Item	Symbol	Min.	Тур.	Max.	Unit	
Difference Level	Vdiff(d), RL=54 Ω	1.5	2		VDC	
Difference Input Impedance	-7V≪V _{CM} ≪+12V	96			kΩ	
Built-in Pull-down Resistor			5.1		K 52	
Bus Interface Protection			ESD pro	otection		

Transceiver Control		Input		Output		
	CON	TXD	А	В	RXD	
Send Status	0	1	1	0	1	
	0	0	0	1	1	
	CON	VA-VB	RXD			
Dh	1	≥ - 20mV	1			
Receive Status [®]	1	≤-220mV	0			
	1	-220mV <va-vb<-20mv< td=""><td colspan="3">Undefined state</td></va-vb<-20mv<>	Undefined state			

Note: $\ensuremath{\textcircled{}}$ Receiving threshold varies with Vcc will produce subtle error.

General Specifications

General Specifications		
Item	Operating Conditions	Value
Isolation Test	Electric strength test for 1 min., leakage current <5mA	3750VAC
Insulation Resistance	At 500VDC	1000M Ω
Operating Temperature		-40 ℃ to +85℃
Transportation and Storage Temperature		-55℃ to +105℃
Operating Humidity	Non-condensing	10% - 90%
Max. Case Temperature	Ta=25 $^\circ C$, Free air convection	25 °C
Safety Standard		EN62368-1 (Report)
Safety Class		CLASS III
Application Environment		The presence of dust, severe vibration, shock and corrosive gas may cause damage to the product

Mechanical Specifications				
Case Material Black flame-retardant heat-proof plastic (UL94 V-0)				
Dimensions DIP10 (20 x 17 x 12.8mm)				
Weight	4.0g(Typ.)			
Cooling Method	Free air convection			

Electro	Electromagnetic Compatibility (EMC)					
Fraissions	CE	CISPR32/EN55032 CLASS A (see Fig.3)				
Emissions	RE	CISPR32/EN55032 CLASS A (see Fig.3)				
Immunity	ESD	IEC/EN 61000-4-2 Contact ±4kV	Perf. Criteria B			

MORNSUN®

MORNSUN Guangzhou Science & Technology Co., Ltd.

2023.05.22 B/0 Page 2 of 5

Industrial Bus TDH5(3)01D485H Series

MORNSUN[®]

EFT	IEC/EN 61000-4-4 ±2kV (see Fig.2, Signal port)	Perf. Criteria B
Surge	IEC/EN 61000-4-5 $\pm 2kV$ (line to line)/ $\pm 4kV$ (line to ground) (see Fig.2, Signal port)	Perf. Criteria B

Application Precautions

- 1. Carefully read and follow the instructions before use; contact our technical support if you have any question;
- 2. Do not use the product in hazardous areas;
- 3. Use only DC power supply source for this product and 220V AC power supply is prohibited;
- 4. It is strictly forbidden to disassemble the product privately in order to avoid product failure or malfunction;
- 5. Hot-swap is not supported;
- 6. If the external input of TXD is insufficient, the pull-up resistor should be added according to the situation.

After-sales service

- 1. Factory inspection and quality control are strictly enforced before shipping any product; please contact your local representative or our technical support if you experience any abnormal operation or possible failure of the module;
- 2. The products have a 3-year warranty period, from the date of shipment. The product will be repaired or exchanged free of charge within the warranty period for any quality problem that occurs under normal use.

Applied circuit

Refer to the RS485 Isolated Industrial Bus Interface Module Application Manual.

Design Reference

1. Typical application circuit

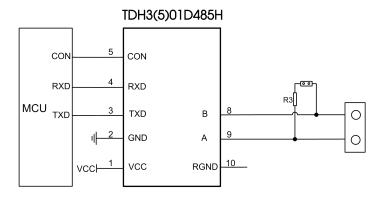
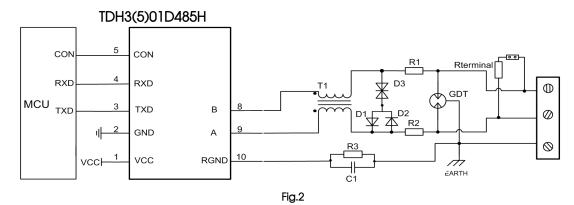


Fig.1

Figure 1 shows a typical connection circuit for the isolated transceiver module TDH301D485H and TDH501D485H. The TDH501D485H module's power supply must be 5V and match the module's TXD, RXD and CON pin interface level of 5V (not supporting any 3.3V system levels). Accordingly, TDH301D485H module's power supply must be 3.3V and match the module's TXD, RXD and CON pin interface level of 3.3V (not supporting any 5V system levels).

2. Recommended port protection circuit



Note: Ground shield of twisted wire pair reliably.

MORNSUN®

MORNSUN Guangzhou Science & Technology Co., Ltd.

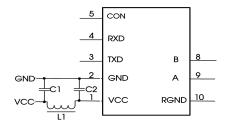
Industrial Bus TDH5(3)01D485H Series



Recommended components and values:

Component	Recommended part, value	Component	Recommended part, value
R3	1M Ω	R1、R2	2.7 Ω /2W
C1	1nF, 2kV	D1、D2	1N4007
TI	ACM2520-301-2P	D3	SMBJ8.5CA
GDT	B3D090L	Rterminal	120 Ω

As the modules internal A / B lines come with its own ESD protection, which generally satisfy most application environments without the need for additional ESD protection devices, as shown in the typical circuit in Figure 1. For harsh and noisy application environments such as motors, high voltage/current switches, lightning and similar however, we recommended that the user protects the module's A / B lines with additional measures and external components such as TVS, common mode inductors, gas discharge tube, shielded twisted pair of wires with the same single network Earth point. Figure 2 shows our recommended circuit diagram for such type of applications with components and values given in the table above. This recommendation is for reference only and may have to be adapted accordingly with appropriate component values in order to match the actual situation and application.



Component	Recommended part, value
C1, C2	1uF/50V
LI	12uH

Fig.3

3. Precautions

1) TDH501D485H is for 5V TTL level only (not compatible with 3.3V); TDH301D485H is for 3.3V TTL level only (not compatible with 5.V).

2) Pin6 and Pin7 are not drawn. Please leave pin 10 open if unused.

3) We recommend using a shielded twisted pair of wires for the Data transmission line and using same single point earth connection for each of the networks.

4) From the truth table characteristics, it can be derived that the isolated RS-485 transceiver module's CON pin is low to send data and high when receiving data. Note that the general 485 transceiver chip control level is exactly the opposite, therefore, if the customer desires to change the level to the ordinary 485 transceiver chip control level, we recommend using a transistor circuit between the MCU and the CON feed to reverse this signal.

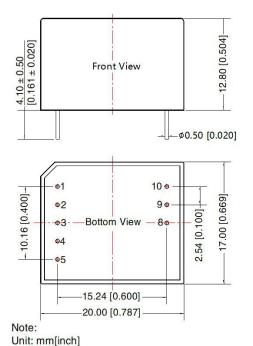
5) Reference the truth table characteristics: When the A / B line differential voltage of the series of embedded isolated RS-485 transceiver module is \geq -20mV, the modules receiving level is high and when the A / B line differential voltage is \leq -220mV the modules receiving level is low; the modules receiving level is undefined when the A / B line differential voltage is greater than -220mV but less than -20mV, so the design is to ensure that the module will not be receiving this state. Depending on the actual situation, it is up to the user of the RS-485 network design or application to decide whether to add a 120 Ω termination resistor. Avoiding data communication errors: Regardless if the RS-485 network is static or dynamic, it is essential to avoid that the differential voltage of A / B line ever comes between -220mV and -20mV.

4. For additional information, please refer to our application note on <u>www.mornsun-power.com</u>

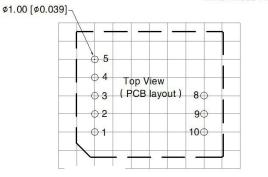
MORNSUN®

MORNSUN Guangzhou Science & Technology Co., Ltd. 2023.05.22 B/0 Page 4 of 5

Dimensind Recommended Layout



Pin diameter tolerances : $\pm 0.10[\pm 0.004]$ General tolerances: $\pm 0.50[\pm 0.020]$ The layout of the device is for reference only, please refer to the actual product



Note: Grid 2.54*2.54mm

Pin-Out		
Pin	Mark	Function
1	VCC	Input Power
2	GND	GND
3	TXD	TDH_D485H Send Pin
4	RXD	TDH_D485H Receiving Pin
5	CON	Send&Receiving Control Pin
8	В	TDH_D485H B Pin
9	Α	TDH_D485H A Pin
10	RGND	Isolation Power Output RGND

Notes:

- 1. For additional information on Product Packaging please refer to <u>www.mornsun-power.com</u>. The Packaging bag number: 58220015;
- 2. If wave soldering was being performed, it is recommended that the PCB cover on the bottom of the product should not be opened to avoid thermal deformation of the product base;
- 3. Unless otherwise specified, parameters in this datasheet were measured under the conditions of Ta=25°C, humidity<75%RH with nominal input voltage and rated output load;
- 4. All index testing methods in this datasheet are based on company corporate standards;
- 5. The above are the performance indicators of the product models listed in this datasheet. Some indicators of non-standard models will exceed the above requirements. For details, please contact our technical staff;
- 6. We can provide product customization service, please contact our technical staff;
- 7. Products are related to laws and regulations: see "Features" and "EMC";
- 8. Our products shall be classified according to ISO14001 and related environmental laws and regulations, and shall be handled by qualified units.

MORNSUN Guangzhou Science & Technology Co., Ltd.

Address: No. 5, Kehui St. 1, Kehui Development Center, Science Ave., Guangzhou Science City, HuangpuDistrict, Guangzhou, P. R. ChinaTel: 86-20-38601850Fax: 86-20-38601272E-mail: info@mornsun.cnwww.mornsun-power.com

MORNSUN®

MORNSUN Guangzhou Science & Technology Co., Ltd.

2023.05.22 B/0 Page 5 of 5

MORNSUN Guangzhou Science & Technology Co., Ltd. reserves the copyright and right of final interpretation



MORNSU